

CHECKED:

HBP-2000-4 BLOWER PURGE DESICCANT AIR DRYER GENERAL ARRANGEMENT

AT20-527

TOLERANCES UNLESS OTHERWISE SPECIFIED:

FRACTIONS =± 1/4 " ANGLES $=\pm$ 3°

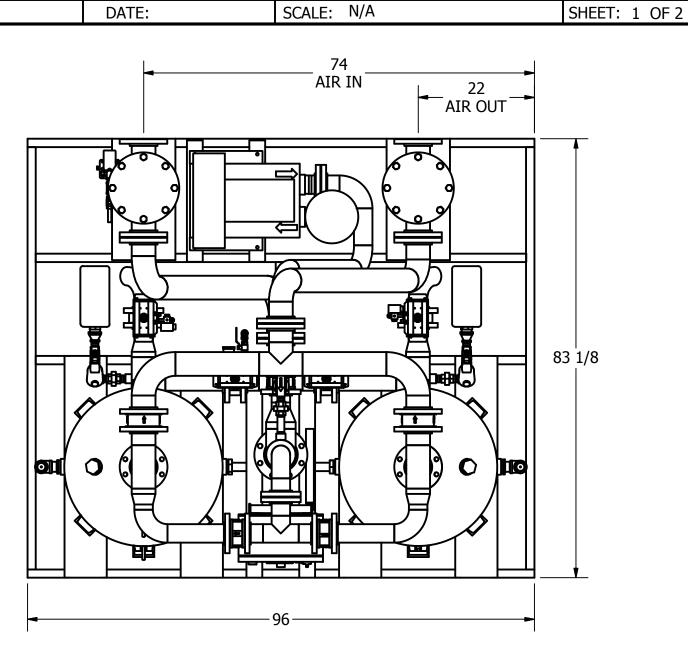
INCHES = \pm 1/2 " FINISH = 250

REV. ECO.

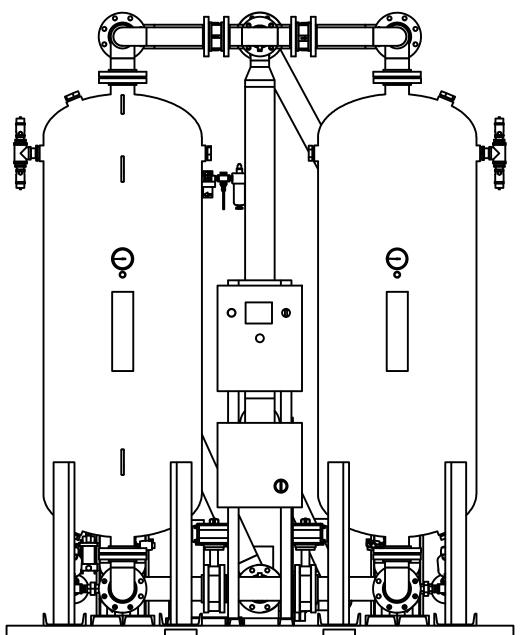
1098

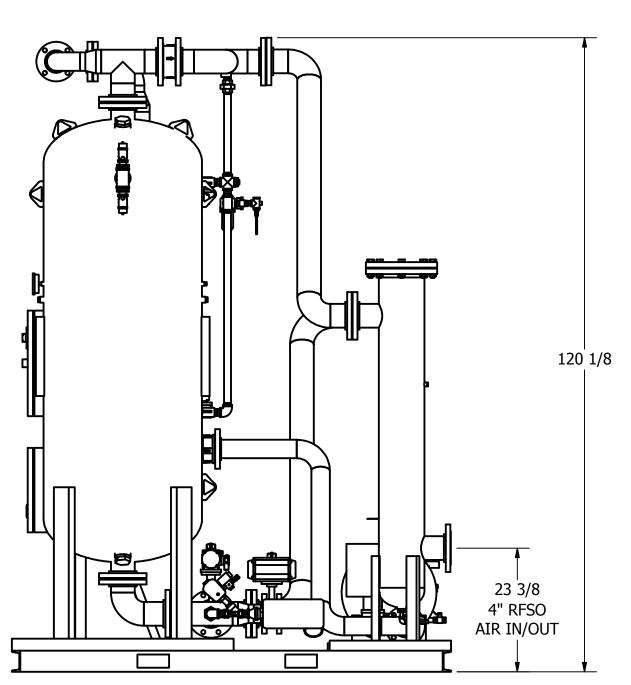
THE SPECIFICATIONS AND DRAWINGS DISCLOSED HEREIN ARE THE SOLE PROPERTY OF ALTEC AIR, AND SHALL NOT BE COPIED OR USED AS THE BASIS FOR SALE OR MANUFACTURE WITHOUT EXPRESS WRITTEN PERMISSION.

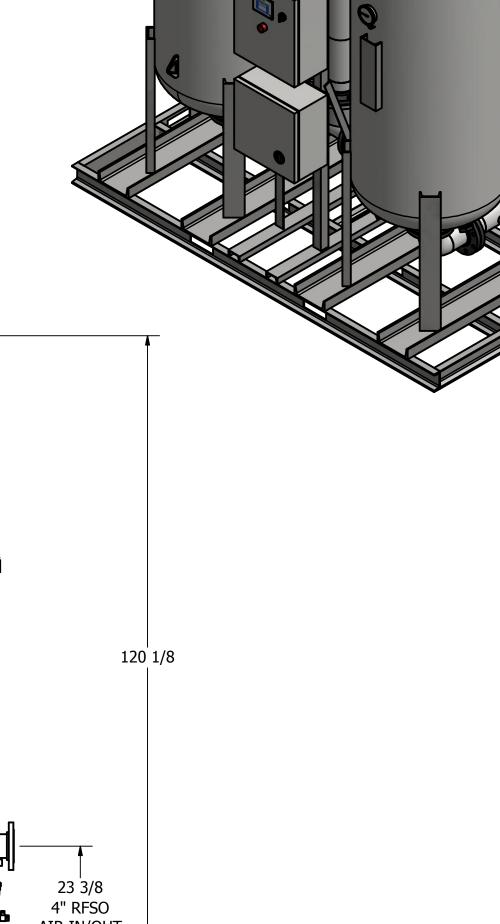
REVISION LOG DESCRIPTION DATE APPROVED PRODUCTION UPDATES 2/19/2021 WS



DRAWING NO.







PRELIMINARY



DATE:

CHECKED:

HBP-2000-4 BLOWER PURGE DESICCANT AIR DRYER GENERAL ARRANGEMENT

SHEET: 2 OF 2

DRAWING NO.

SCALE: N/A

AT20-527

REV.

TOLERANCES UNLESS OTHERWISE SPECIFIED:

FRACTIONS =± 1/4 "

ANGLES = \pm 3° INCHES = \pm 1/2 "

FINISH = 250

THE SPECIFICATIONS AND DRAWINGS DISCLOSED HEREIN ARE THE SOLE PROPERTY OF ALTEC AIR, AND SHALL NOT BE COPIED OR USED AS THE BASIS FOR SALE OR MANUFACTURE WITHOUT EXPRESS WRITTEN PERMISSION.

REVISION LOG

QTY

ITEM

REV.	ECO.	DESCRIPTION	DATE	APPROVED	
Е	1098	PRODUCTION UPDATES	2/19/2021	WS	
		PARTS LIST			

DESCRIPTION

CHECK VALVE, PURGE

		3	2 1	CHECK VALVE, OUTLET SOLENOID VALVE, REPRESS
		4	1	MOISTURE INDICATOR
$\overbrace{1}$		5	1	SOLENOID VALVE, 2%
		6	1	CHECK VALVE, BLOWER
	PRELIMINARY	7	1	PARTICULATE FILTER, CONTROL
		8	1	PRESSURE REGULATOR, CONTROL
		9	1	PRESSURE GAUGE, CONTROL
		10	1	DEW POINT MONITOR (OPTIONAL)
		11	4	RELIEF VALVE, TANK
		12	1	30 KW HEATER
$\frac{3}{3}$		13	2	PRESSURE GAUGE, TANK
		14	1 1	ZERO LOSS DRAIN
	9	15 16	1	COALESCER PRE-FILTER
	R	17	1	7 1/2 HP BLOWER FILTER, BLOWER
		18	2	BUTTERFLY VALVE, INLET
		19	2	ANGLE BODY VALVE, PRE-EXHAUST
		20	2	BUTTERFLY VALVE, MAIN EXHAUST
(5)		21	2	MUFFLER, PRE-EXHAUST
		22	1	PARTICULATE AFTER-FILTER
		23	3000 LBS	DESICCANT
11 12 13 14 19 20 21				